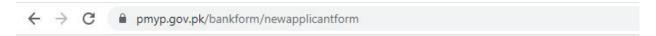
STEP BY STEP INSTRUCTIONS FOR REGISTRATION IN THE YOUTH ENTREPRENEURSHIP SCHEME OF PRIME MINISTER'S YOUTH PROGRAMME.

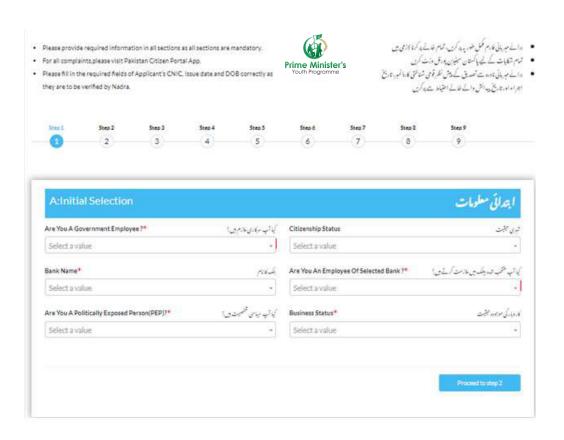
Registration Process

Click on below link or type in the browser ↓

h ps://pmyp.gov.pk/bankform/newapplican orm




This screen will be shown.



Please note that the fields with (*) are mandatory and need to be filled. Click on the small arrow at the right side of each field and select appropriate answer from the drop down menu.



Are you a government employee? Select Yes or No from the drop down menu.



Please select whether you are a resident of Pakistan.



Select the bank where you want to apply for the loan under Youth Entrepreneurship Scheme.



Are you an employee of the bank selected above? Select Yes or No.



Are you a politically exposed person? Select Yes or No.



Is it a new business or you want to expand your existing business? Select your business status from the drop down menu.



Please note that you are not eligible for this loan scheme if you are a government employee or politically exposed person or employed in the bank you selected for the loan application.

B:Personal Information	ذاتی معلومات
------------------------	--------------

Section B: Personal Information

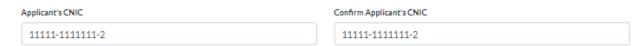
Type your full name as per CNIC.



Select your gender from the drop down menu.



Type your correct CNIC number and re-enter the same in the next field.



Type CNIC issue date and re-enter the same in the next field.



Type your date of birth as per CNIC and re-enter this information in the next field.



Please note that above information is highly critical and will be verified by NADRA so make sure to fill it with utmost care.

Select from the drop down menu the number of people dependent on you.



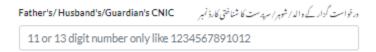
Select your marital status from the drop down menu.




Type full name of your father/husband/guardian.



Type CNIC number of your father/husband/guardian.



Select your religion from the drop-down menu.



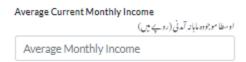
Select appropriate answer from the drop-down menu whether you have any disability.



Type your source of income.



Type your current monthly income in PKR.



Type your additional monthly income from other sources.

Other Monthly Income		اضافی ماہانہ آمدنی (روپ میں)
	Select a value	+

If you have any bank account, provide its name and account number.



Write down your personal wealth detail. It can be in the form of cash, asset, property etc.)



Type consumer ID of any of your utility bill. (Gas, electricity or Telephone).



Type your National Tax Number.



Providing NTN is not mandatory however having NTN will increase the selection chances of applicant. You can visit FBR official website to apply for NTN to increase your selection chances.

Upload your passport size picture. (Make sure the selected picture is clearly visible and is not a selfie)



Scan or take the picture of your CNIC's front side and back side and upload.



C. QUALIFICATIONS DETAIL	يى اہليت
--------------------------	----------

Select your highest level of education from the drop down menu.

Education*	تعليم
Select a value	*

If you have obtained any technical education select from the drop down menu. Select 'None' if not any.



Select any relevant technical skill you have from the drop down menu. Select 'None' if not any.



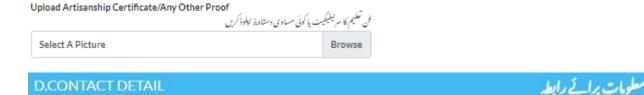
Upload your last educational degree/certificate.



Upload your technical education certificate/diploma if any.



Upload if you have any documented proof/certificate of your artisanship or any skill obtained.



Provide your correct contact details under this section as you will be contacted by the bank through the contact details you provided below.

Type your present address here.

Present Address*	2,009.90

Select your present province, district and tehsil from the drop-down menu.



Type your permanent address here if different from the present address.



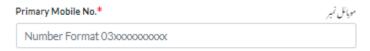
Select province, district and tehsil of your permanent address from the dropdown menu.



Type your residence phone /landline number with area code.



Type your primary mobile number that is currently in your use.



Type your secondary mobile number. This is important just in case your primary number or landline number is not accessible.



Select appropriate option whether your primary mobile number is registered in your name.



Type your email address. You can leave this blank empty if you don't have an email address.



Select your residence type whether it's rented, shared or your own etc.






Section E: Business Information

This section is about your business related information.

What is the main category of your business? Select from the drop down menu.



Select your business sector from the drop down menu.



Select your business sub-sector from the drop down menu.




Type official name of your business.



Provide basic details of your business.

Chosen Business Detail*	منتحب كرده كاروباركي تغصيل
Chosen Business Name	

Select your business address from the drop down menu. Provide your residential address in case your business doesn't have any physical presence.



Select your business province from the drop down menu.



Select your business district and tehsil from the drop down menu.



Is your business registered or not? Select appropriate answer.



Select the entity type of your business. Entity type is the ownership structure of your business e.g. sole proprietorship, partnership or limited company.



Type consumer ID of your business utility bill if applicable. (Electricity, Gas, Water or Telephone bill)



Type your business National Tax Number.

Business National Tax Number	كاروبارى قومى ثيكس نمبر

Select whether any vehicle is registered in your name or in your business partner's/company's name.



If applicable upload registration documents of your vehicle.



F. FINANCING DETAILS

This section is regarding the information related to loan you are going to avail under this scheme.

Select the type of loan you need for your business.



Select the tier type depending on the size of loan required.



Loans provided under Prime Minister's Youth Programme are now segregated into 3 tiers.

- Tier 1: The range is 0.5 million PKR with 0% markup
- Tier 2: The range is above 0.5 Million upto 1.5 Million PKR with 5% markup
- Tier 3: The range is above 1.5 Million upto 7.5 Million PKR with 7% markup

Select loan repayment tenure. How many years do you need to pay it back?



Type total estimated cost of you	ur business in PKR.
Projected Cost (Estimated) In Rs.*	
Type required loan amount in P	rKR.
مطلوبہ قرض کی رقم (روپ میں) Required Loan Amount Rs.*	
Type the required loan amount	in words.
Required Loan Amount In Words Rs. مطلوبه قرض کی رقم (الفاظ مین)	
Select the percentage of your o	wn contribution in the business.
Equity Contribution*	
Select a value	
<u> </u>	tion in the business. (This field will be uity contribution percentage is added in the above
Equity Amount	
SECURITY DETAILS	سیکیورٹی کی تفصیلات
Note: This section will only be above 1 million under tier 2 or	visible/applicable if you are applying for the loan 3.
land, ornaments, public security	are offering to the bank. (You can offer vehicle, y or private security. Public security is investment vate security is investment in any bond/company

Security Offered Select Value

Type briefly details of the security	being offered.
Security Description	
Select the ownership status of offe	ered security.
Ownership Of Offered Security	
Select Value	
Upload the documented proof of s	security being offered.
Security Offered Proof	
Select A Picture	Browse
C DUCINIECC DI ANI	
G.BUSINESS PLAN	برنس پلان برنس پلان
Section H: Business Plan	
If initially you had selected 'New	Business' as your current business status, then
below mentioned questions will be	oe shown under this section.
Type estimated cost of operating a	assets.
Estimated Cost Of Operating Assets	
Type the estimated cost required t	for the initial setup of your new business.
Estimated Initial Setup Cost	, o,
Estimated Hittar Setap Cost	
Type your monthly business reven	ue. Mention expected estimate.
Estimated Monthly Business Revenue (Pkr)	
Type your monthly business exper	assas Montion expected estimate
	ises. Mention expected estimate.
Estimated Monthly Direct Business Expenses (Pkr)	ises. Mention expected estimate.

Type your monthly indirect business expenses. Mention expected estimate. Estimated Monthly Indirect Business Expenses (Pkr) Type in digits the estimated number of employees to be hired in your business. Estimate Number Of Employees Select your relevant experience in years. Relevet Experience (YEAR) Select Value Upload your experience certificate if any. Experience Certificates Select A Picture Browse Use this field if you want to upload any other relevant document to strengthen your case. Any Other Document Select A Picture Browse Upload the feasibility report of your new business. Either you can draft feasibility report yourself or avail the services of a finance expert/company. Feasibilty Report File Select A Picture Browse

If initially you had selected 'Expand existing Business' as your current business status, then below mentioned questions will be shown under 'Business Plan' section.

Mention current assets of your business. (Current assets are for a shorter period of time used in the day-to-day operations of a business to keep it running. For example cash, cash equivalents, accounts receivable, stock inventory, marketable securities, pre-paid liabilities, and other liquid assets.)

Current Assets	
Type name of your fixed assets. (Fixed assets are plant, equipment, shop/building ownership etc.) Fixed Assets	long-term, physical assets such as machinery,
Type your current liabilities. (E.g. accounts payable Current Liabilities	e, short-term debts, income taxes owed etc.)
Type your long term liabilities. (E.g. bonds payable income taxes etc.) Long Term Liabilities	e, long-term loans, capital leases, deferred
Type your equity contribution amount. Owner Equity	
Type your monthly business revenue. Monthly Business Revenue (Pkr)	
Type your monthly business direct expenses. Monthly Business Direct Expenses (Pkr)	
Type your monthly business indirect expenses Monthly Business Indirect Expenses (Pkr)	5.

Type in digits the number of employees associated with your business.

Number Of Current Employees (In Digits Only)	
Type in digits the estimated number of	f new employees expected to be hired.
Estimated Increase In Number Of Employees (In Digits Only)	
For how many years you are associated age in numbers.	d with this business? Type your business
Business Age (In Numbers Only)	
Upload your latest tax return file.	
Latest Tax Return File	
Select A Picture	Browse
Upload your business license or registra	ation document.
License/Registration	
Select A Picture	Browse
Upload your financial bank statement of	of last 3 years.
Last 3 Years Financial Statement	
Select A Picture	Browse
If applicable, upload recommendation	letter from Chamber / Trade Body / Union.
Recommendation Letter From Chamber / Trade Body / Union	
Select A Picture	Browse
Upload the feasibility report of your bu report yourself or avail the services of a	•

Browse

Feasibilty Report File
Select A Picture

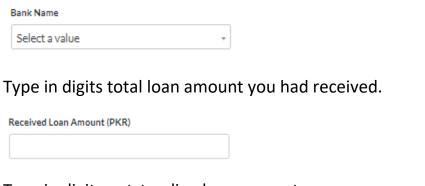
Section I: Financing History

Is you or your parent or spouse a defaulter? (This may affect the minimum required size of your security and equity contribution.)

Is Your Parent Or Spouse Loan Defaulter?	
Yes (J+)	+
Mention loan defaulter details.	
Loan Defaulter Detail	

If you have already availed any type of loan from other banks, you are required to mention details here.

Type name of the bank from where you have availed loan.



Type in digits outstanding loan amount.





You are required to provide details of 2 persons as a reference.

Please note that the references you are providing should not be your blood relative.

Type full name of the person.

Type your relation with him/her. (Friend, colleague, neighbor etc.)

Type his/her correct CNIC number.

Type his/her mobile number.

Reference 1	Reference 2
Reference 1 Name	Reference 2 Name
What Is Your Relation With The Reference 1?	What Is Your Relation With The Reference 2?
Reference 1 Mobile #	Reference 2 Mobile #
Reference 1 CNIC #	Reference 2 CNIC #

DECLARATION

Dear applicant,

This is the last section of your application where you are required to provide declaration on the authenticity of your information provided in the form.

You need to verify the basic information mentioned below.



Tick here to agree to the terms and condition.



Submit the form after proofreading/correcting all the information provided under different sections.

Please note that no corrections can be made after an application is submitted. Therefore, all applicants are advised to fill out the form correctly and with utmost care. Save the filled out form before submission, proof read all the fields for accuracy and then submit it.